LEEBLE[®] /ELDING SIMULATOR

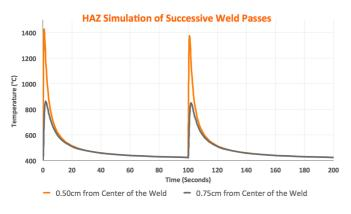
Introducing the All New Gleeble Welding Simulator

Built on over 58 years of experience designing and manufacturing welding simulators, the Gleeble Welding Simulator provides a complete platform for a wide range of welding simulations and testing capabilities including weld HAZ simulation, crack susceptibility, nil-strength determination and much more.

This new system is tailored to provide a compact, low cost solution while retaining world-class capabilities that have made Gleeble systems the industry standard.

Features Include:

- High-speed, direct resistance heating up to 10,000°C/second
- Controlled cooling or accelerated cooling with optional quench (air/gas/water/mist)
- · Simulation of multiple welding techniques and materials
- Ability to test in vacuum, air or inert gas
- · User friendly and easy to use controls and software
- Quiet operation, easy installation and small laboratory footprint





What is Physical Simulation?

Physical simulation is the exact reproduction of the thermal and mechanical processes in the laboratory that a material is subjected to during the manufacturing process or end use.

Benefits of physical simulation include:

- Improved production processes
- Reduced scrap and increased profitability
- Reduced product development time and cost
- Increased manufacturing output and efficiency
- Improved product quality
- Weld HAZ simulations can reproduce thermal gradients and characteristics at any location in a weld. The graph shows the thermal profile of two locations during a multi-pass weld.



Dynamic Systems Inc.

CONTRACTOR

Material Testing Simulations:

- Weld HAZ Simulation
- Nil-Strength Testing
- Charpy Specimen Heat Treatment
- Hot Ductility and Tensile Testing
- Melting and Solidification
- Study of Local Brittle Zones
- Embrittlement and Crack Susceptibility

GMAW - Gas Metal Arc Welding

ESW - Electroslag Welding

TGAW – Tungsten Gas Arc Welding SAW – Submerged Arc Welding

Welding of Ferrous and Non-Ferrous Materials

- Strain Induced Crack Opening (SICO)
- Post-Weld Heat Treating


Diffusion Bonding Laser Welding Upset Welding

Process Simulations:

Above: Water-cooled jaws contribute to very fast cooling rates and enable researchers to simulate steep thermal gradients found in welding applications.

Additional grip models are available to support uniform hot zone and other requirements.

Below: The vacuum tank of the Gleeble Welding Simulator contains a water-cooled jaw carrier which delivers electric current to copper grips, enabling very fast heating and cooling of the specimen.



GLEEBLE

Mechanical Specifications: The Gleeble Welding Simulator offers a high speed mechanical system with unmatched performance in its class. The innovative hydraulic system results in a servo system capable of 200 millimeters per second stroke rate with precise control and measurement accuracy.

Mechanical System	Horizontal frame, closed-loop hydraulic control
Maximum Static Force	30 kN (~3000 kgf, ~3 Tons)
Maximum Stroke Rate	200 mm/second in tension or compression (with no load)
Minimum Stroke Rate	0.01 mm/second in tension or compression

Thermal Specifications: The Gleeble Welding Simulator offers a high speed thermal system with heating rates up to 10,000°C/second. The ability to reproduce a wide variety of thermal profiles and gradients that materials undergo in actual processes is critical to the success of physical simulation. The Gleeble Welding Simulator accomplishes this by offering both high heating rates and high cooling rates with a variety of specimen types and materials.


Heating System	Direct resistance with closed-loop control
Temperature Controller	 Digital closed-loop control using 18 bit analog-to-digital converter and 32 bit control processor Controller response rate: 10,000°C/second Resolution: One degree (C or F) Up to 8 Thermocouple channels (2 channels supplied standard)
Temperature Range	 Room Temperature to 1700°C (Based on choice of thermocouples)
Maximum Heating Rate	 Heating rates up to 10,000°C/ second (6 mm diameter specimen) Heating rates are dependent on sample size and material conductivity
Controlled Cooling Rates	 Controlled cooling rates of up to 200°C/ second from 800°C to 500°C for a 10 mm plain carbon steel bar with 10 mm free span reduced to 6 mm diameter for 6 mm long at midspan
Maximum Quench Rates	 More than 10,000°C/second at 550°C at the specimen surface for 1 mm thick x 10 mm wide sheet of plain carbon steel with 25 mm free span

Available Options:

- Vacuum systems Both roughing pump and diffusion pump options are available
- Water chillers or heat exchangers are available

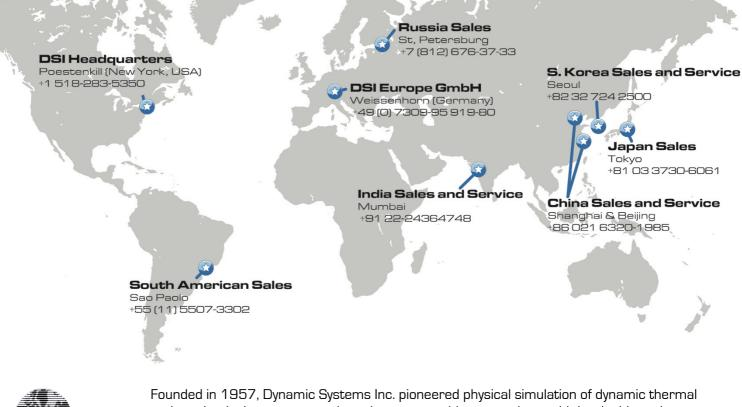
Available Thermocouple Types:		
Туре К		
Type S		
Type R		
Туре В		
Type E		

Right: Direct resistance heating provides rapid and precise temperature control, creating the desired thermal profile for welding simulations.



DING SIMULATOR

Gleeble Systems are supported by DSI's global network of sales, service and metallurgical professionals.



Dynamic Systems Inc.

and mechanical processes and continues to provide researchers with invaluable tools for developing and studying new materials, exploring new production techniques, optimizing existing processes, and simulating the conditions a material will face in the real world.

Need more capabilities? Meet the rest of the Gleeble family...

The Gleeble Welding Simulator has been designed specifically to support a wide range of welding research. For other applications, DSI offers equipment which can be configured based on customer's testing requirements. These systems, including the Gleeble 3500 and Gleeble 3800, feature heavy-duty mechanical systems and highspeed servo valves for very fast response and stroke rates (up to 2000 mm/second).





10 Ton Maximum Force

EEBLE 3800 GI 20 Ton Maximum Force

See DSI's full family of simulation equipment and supported applications at <u>www.GLEEBLE.com</u>.

Specifications subject to change without notice. Dynamic Systems Inc. (DSI) reserves the right to make changes at any time in order to improve design and to supply the best product possible. Pictures and diagrams show latest models as of time of publication. Actual appearance may vary. Information contained in this publication is believed to be reliable and accurate. However responsibility is not assumed for its use nor for any infringement of patents or rights of others that may result from their use. No license is granted by implication or otherwise under any patent or patent right of DSI or others. Typographical errors subject to correction.

"Gleeble" is a registered trademark of Dynamic Systems Inc. All other trademarks are the property of their respective trademark owners. © Dynamic Systems Inc. 2015. All rights reserved.